



TOTAL AREA



3.5 BATHROOMS

INTERIOR

2,142 SF | 199 M²

3 BEDROOMS





LINE 03 | FLOORS 34 - 39 LINE 04 | FLOORS 24 - 33








580 ОАК

씸 HAZELTON CAPITAL GROU



29TH STREET







TOTAL AREA

INTERIOR

1,472 SF | 137 M²

EXTERIOR 132 SF | 12 M²

2.5 BATHROOMS

2 BEDROOMS

UNIT B

LINE 03

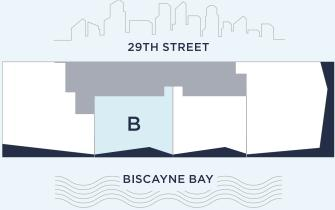
FLOORS 8 - 33





These drawings are conceptual only and are for the convenience of reference. They should not be relied upon as representations, express or implied, of the final detail of the residences. Units shown are examples of unit types and may not depict actual units. Stated square footages are ranges for a particular unit type and are measured to the exterior boundaries of the exterior walls and the centerline of interior demising walls and in fact vary from the area that would be determined by using the description and definition of the unit set forth in the declaration (which generally only includes the interior airspace between the perimeter walls and excludes interior structural components). Note that measurements of rooms set forth on this floorplan are generally taken at the greatest points of each given room (as if the room were a perfect rectangle), without regards for any cutouts. Accordingly, the area of the actual room will typically be smaller than the product obtained by multiplying the stated length times width. All dimensions are approximate and may vary with actual construction, and all floor plans and development plans are subject to change.



















2.5 BATHROOMS

COVE

ΜΙΑΜΙ

UNIT C

LINE 02

FLOORS 8 - 33

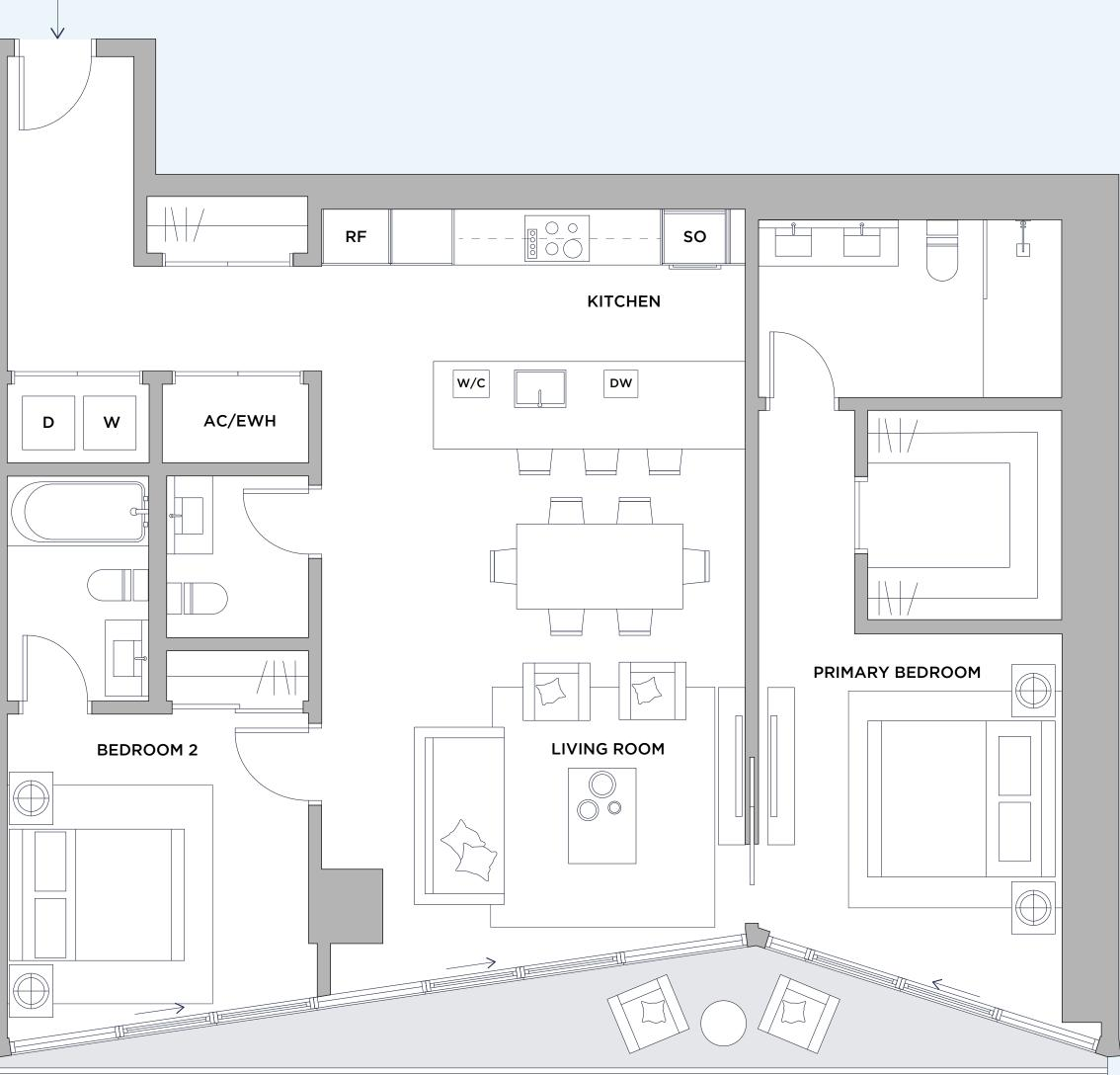
INTERIOR 1,331 SF | 124 M² EXTERIOR

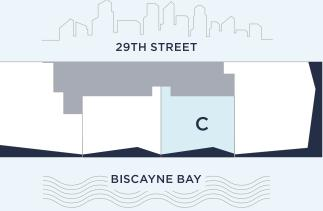
125 SF | 12 M²

TOTAL AREA





















EXTERIOR

397 SF | 37 M²

2,701 SF | 251 M²









UNIT D

LINE 01

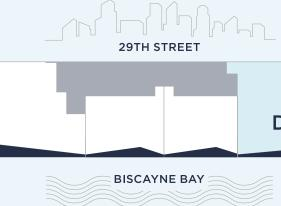
FLOORS 8 - 39

3 BEDROOMS + DEN

3.5 BATHROOMS

INTERIOR

2,304 SF | 214 M²









D





3,063 SF| 285 M²

TOTAL AREA

INTERIOR 2,763 SF| 257 M²

EXTERIOR 300 SF | 28 M²

4.5 BATHROOMS

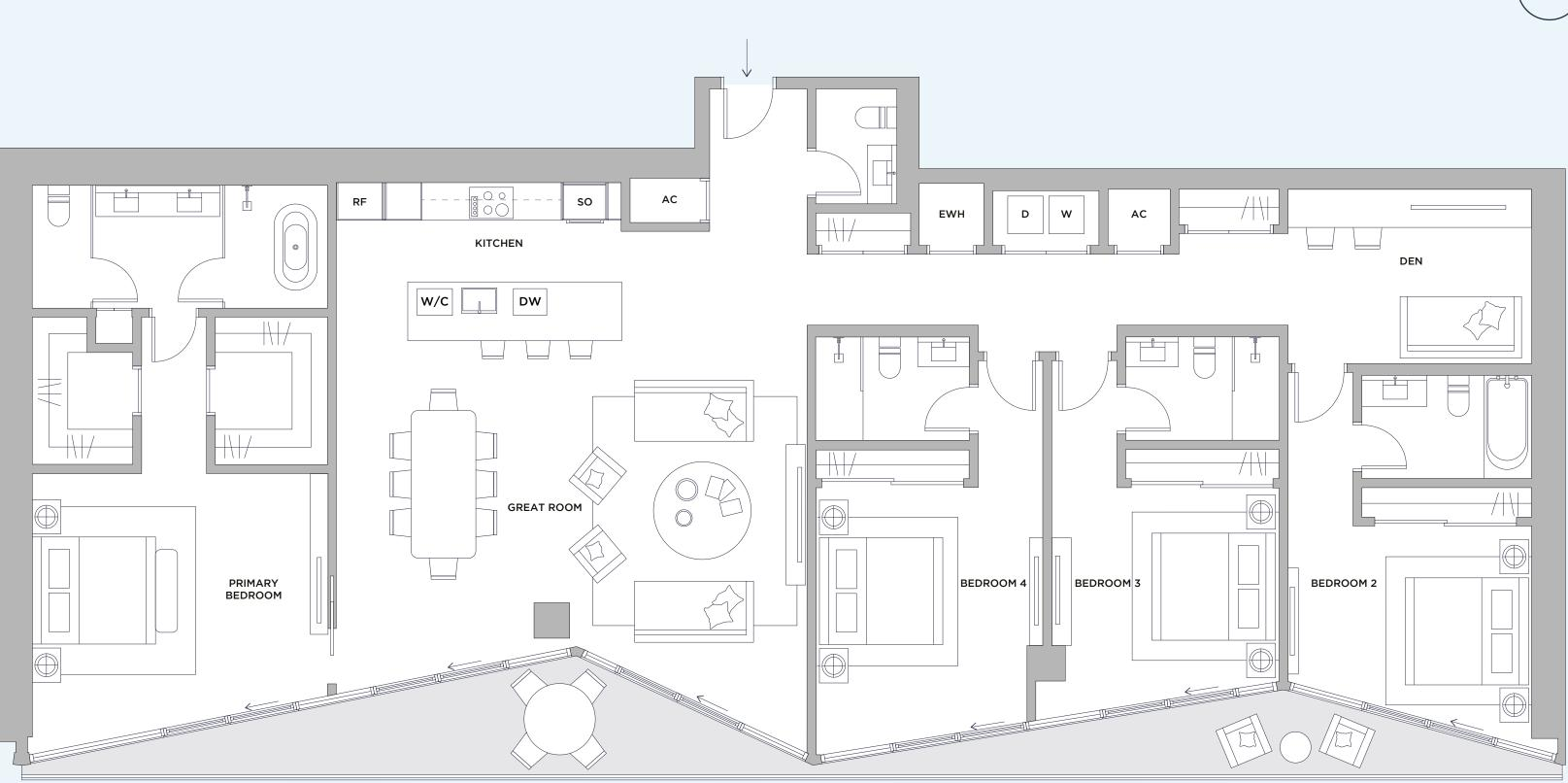
4 BEDROOMS + DEN

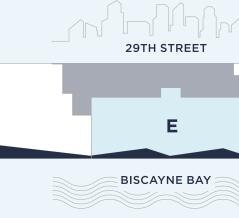
UNIT E

LINE 02

FLOORS 34 - 39







These drawings are conceptual only and are for the convenience of reference. They should not be relied upon as representations, express or implied, of the final detail of the residences. Units shown are examples of unit types and may not depict actual units. Stated square footages are ranges for a particular unit type and are measured to the exterior boundaries of the exterior walls and the centerline of interior demising walls and in fact vary from the area that would be determined by using the description and definition of the unit set forth in the declaration (which generally only includes the interior airspace between the perimeter walls and excludes interior structural components). Note that measurements of rooms set forth on this floorplan are generally taken at the greatest points of each given room (as if the room were a perfect rectangle), without regards for any cutouts. Accordingly, the area of the actual room will typically be smaller than the product obtained by multiplying the stated length times width. All dimensions are approximate and may vary with actual construction, and all floor plans and development plans are subject to change. 580 I OAK











UNIT G LINE 05 FLOORS 8 - 23

2 BEDROOMS

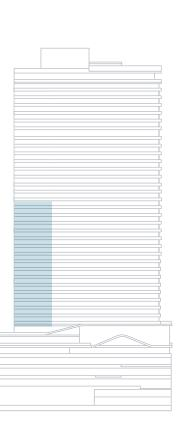
2 BATHROOMS

INTERIOR 1,231 SF | 114 M² EXTERIOR

146 SF | 14 M²

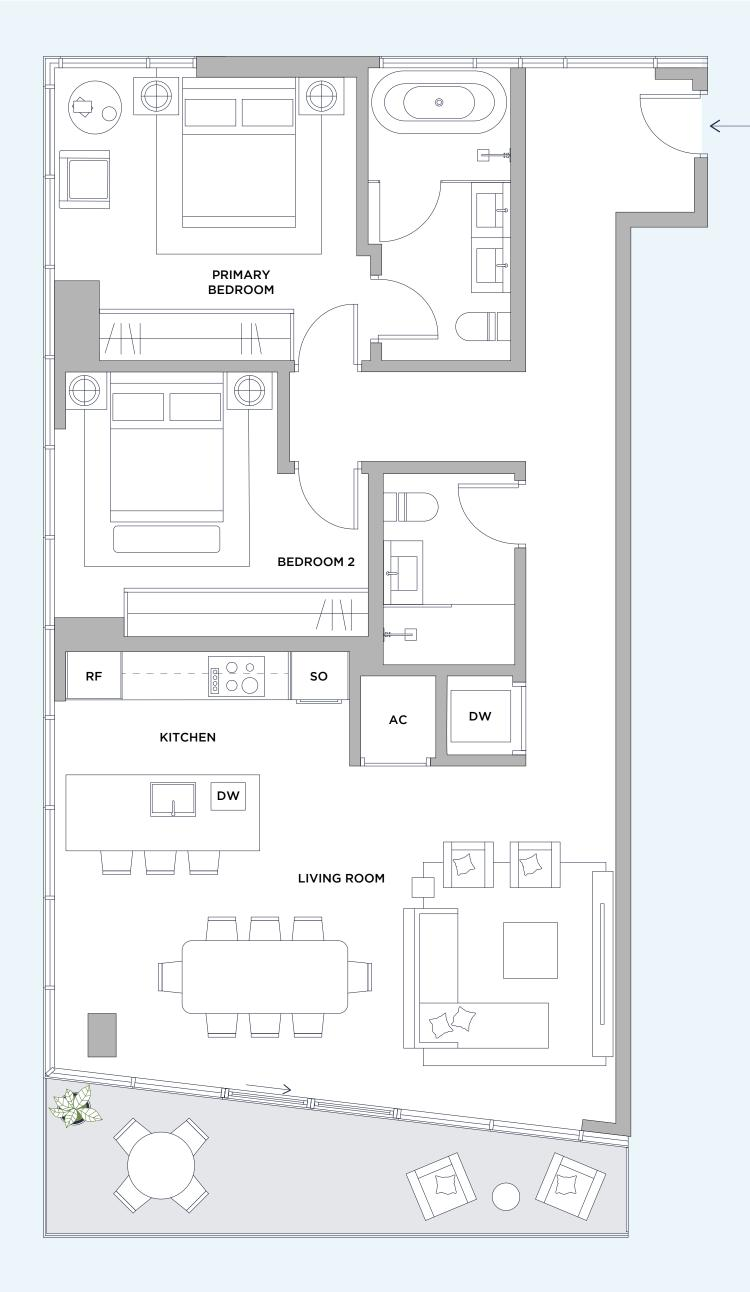
TOTAL AREA


1,377 SF | 128 M²





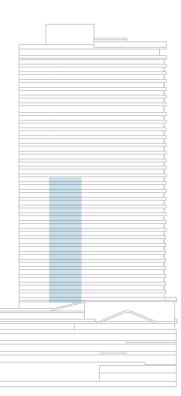
These drawings are conceptual only and are for the convenience of reference. They should not be relied upon as representations, express or implied, of the final detail of the residences. Units shown are examples of unit types and may not depict actual units. Stated square footages are ranges for a particular unit type and are measured to the exterior boundaries of the exterior walls and the centerline of interior demising walls and in fact vary from the area that would be determined by using the description and definition of the unit set forth in the declaration (which generally only includes the interior airspace between the perimeter walls and excludes interior structural components). Note that measurements of rooms set forth on this floorplan are generally taken at the greatest points of each given room (as if the room were a perfect rectangle), without regards for any cutouts. Accordingly, the area of the actual room will typically be smaller than the product obtained by multiplying the stated length times width. All dimensions are approximate and may vary with actual construction, and all floor plans and development plans are subject to change.













936 SF | 89 M²

TOTAL AREA

868 SF | 81 M²

EXTERIOR 68 SF | 6 M²

INTERIOR

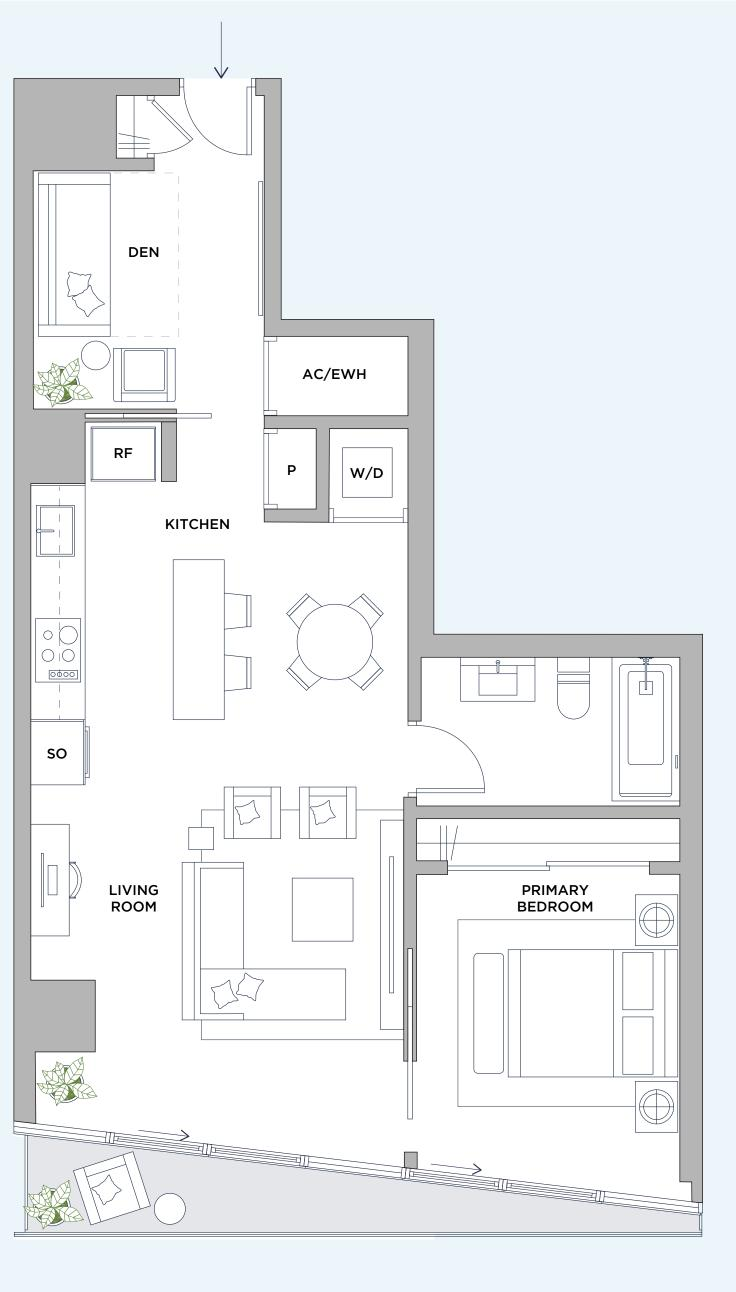
1 BATHROOM

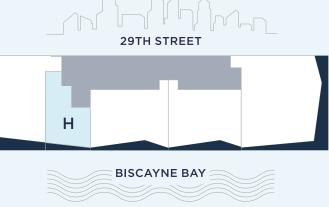
1 BEDROOM + DEN

LINE 04 FLOORS 8 - 23

UNIT H

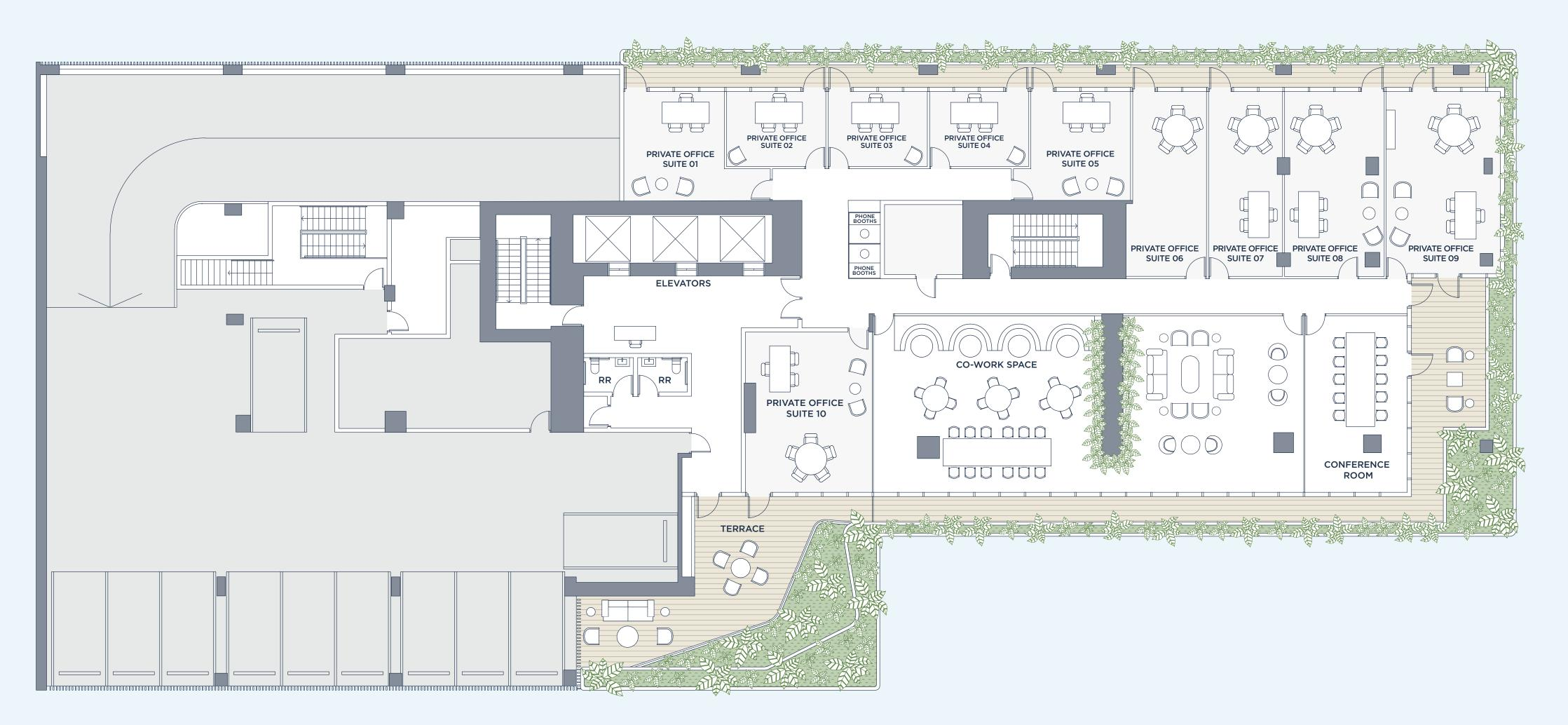
COVE ΜΙΑΜΙ





씸 580 HAZELTON CAPITAL GROU I OAK

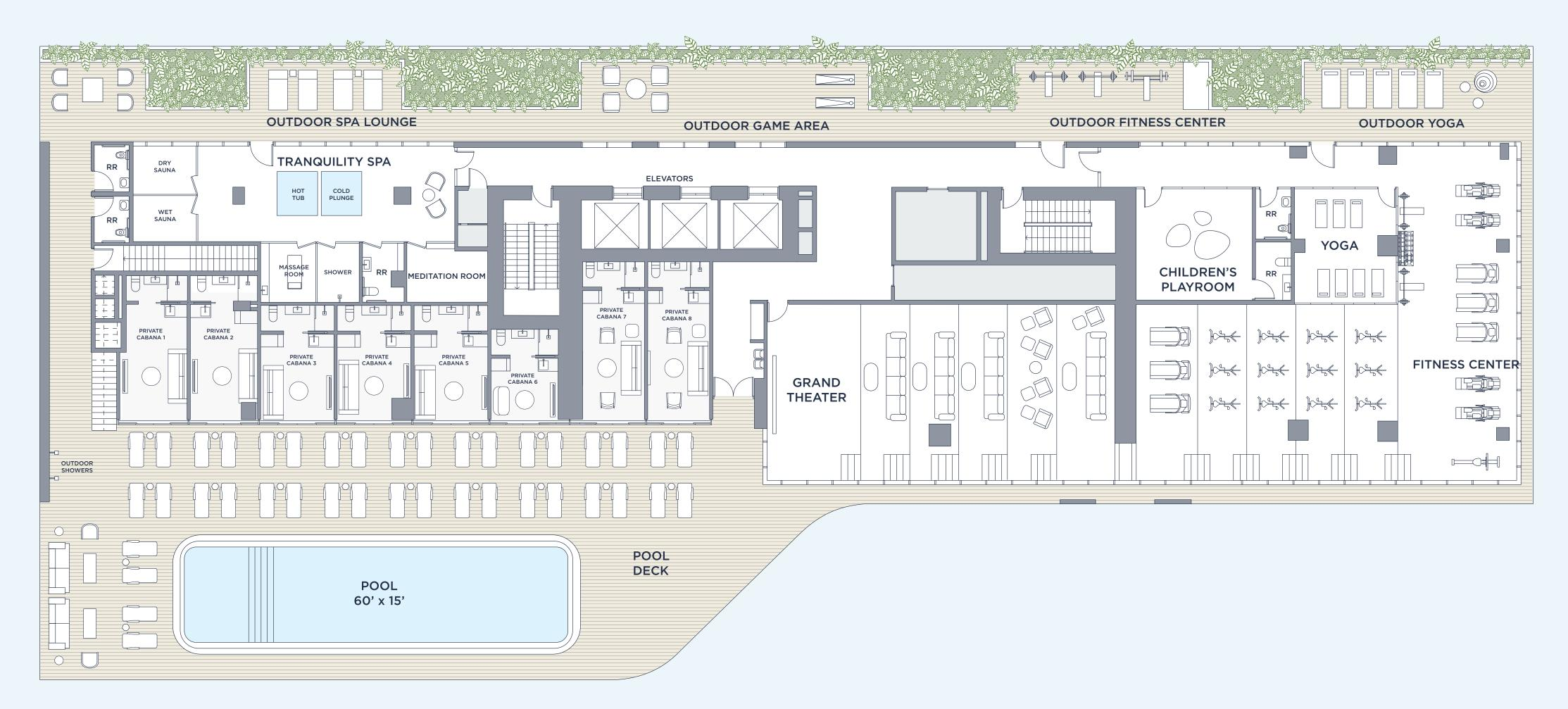






5th Floor AMENITIES

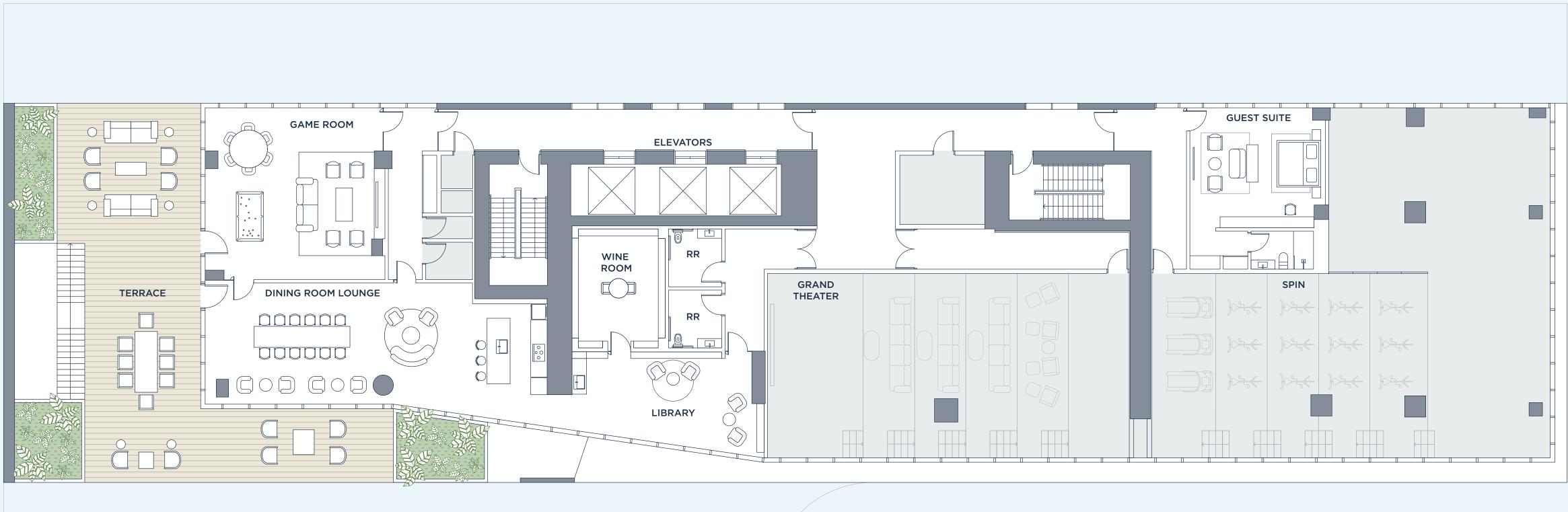






6th FLOOR AMENITIES



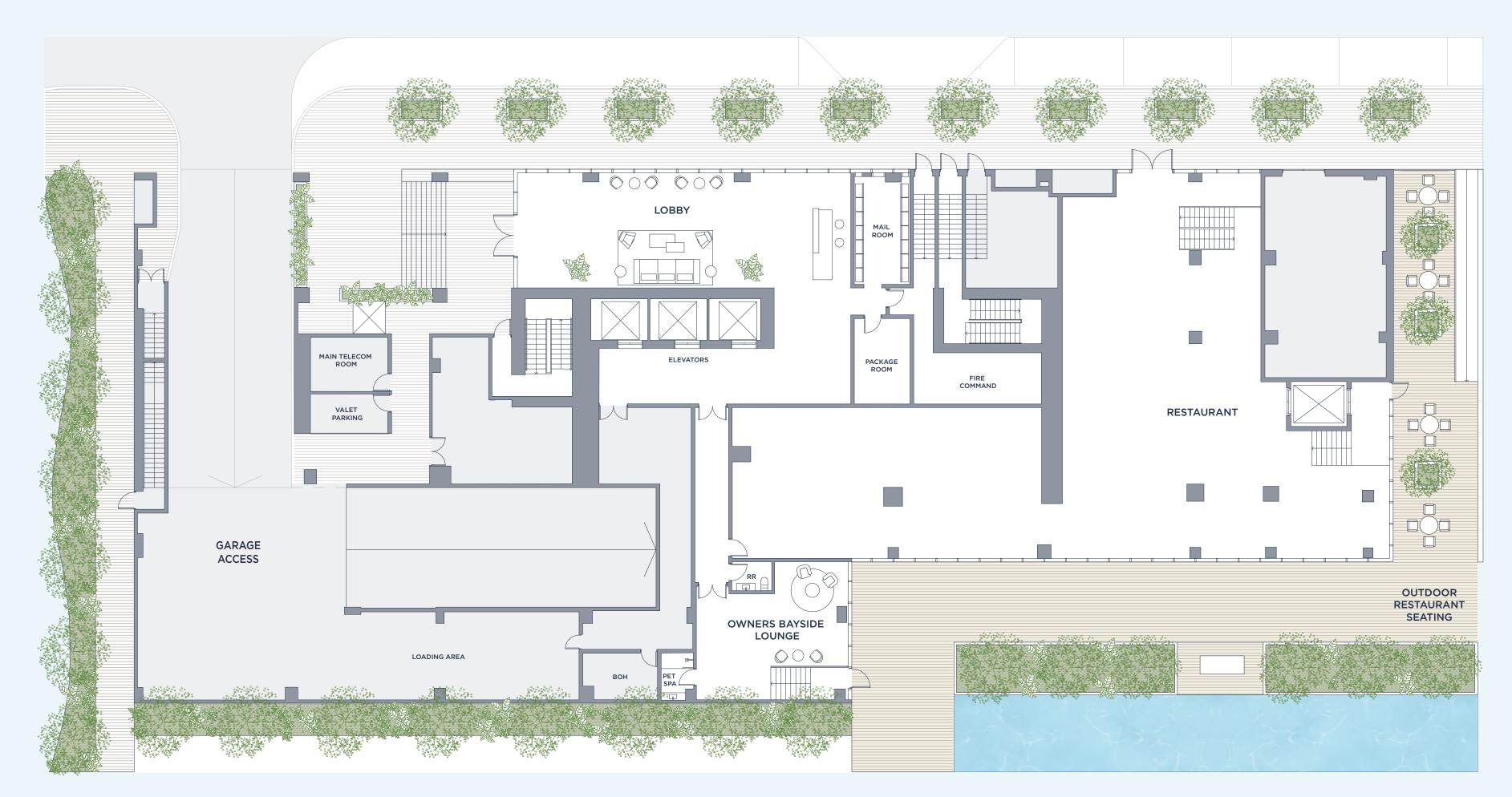




7th FLOOR AMENITIES



GROUND FLOOR AMENITIES

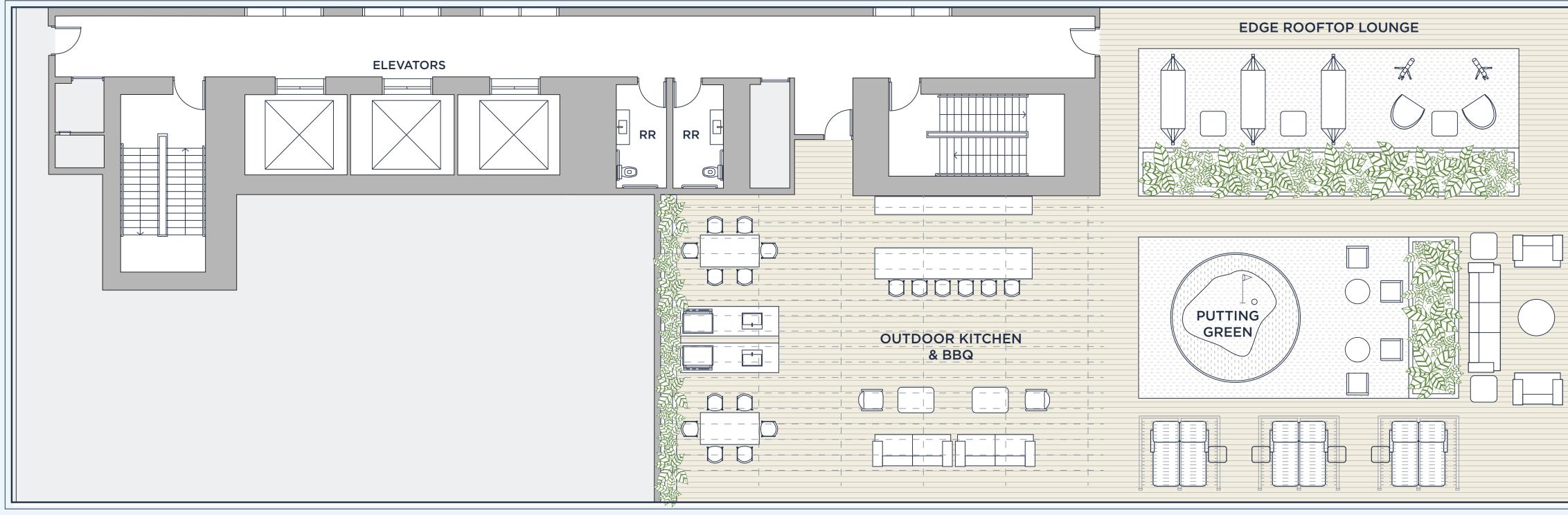




These drawings are conceptual only and are for the convenience of reference. They should not be relied upon as representations, express or implied, of the bal detail of the residences. Units shown are examples of unit types and may not depict actual units. Stated square footages are ranges for a particular unit type and are measured to the exterior boundaries of the exterior walls and the centerline of interior demising walls and in fact vary from the area that would be determined by using the description and debnition of the unit set forth in the declaration (which generally only includes the interior airspace between the perimeter walls and excludes interior structural components). Note that measurements of rooms set forth on this ßoorplan are generally taken at the greatest points of each given room (as if the room were a perfect rectangle), without regards for any cutouts. Accordingly, the area of the actual room will typically be smaller than the product obtained by multiplying the stated length times width. All dimensions are approximate and may vary with actual construction, and all ßoor plans and development plans are subject to change.

HAZELTON CAPITAL GROUP

ROOFTOP AMENITIES



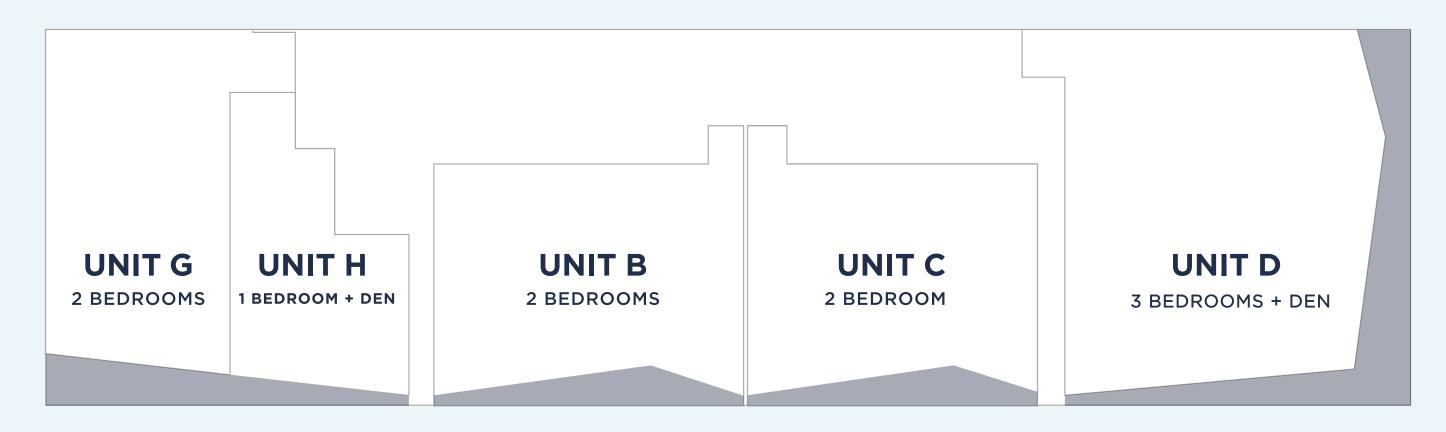


These drawings are conceptual only and are for the convenience of reference. They should not be relied upon as representations, express or implied, of the Pnal detail of the residences. Units shown are examples of unit types and may not depict actual units. Stated square footages are ranges for a particular unit type and are measured to the exterior boundaries of the exterior walls and the centerline of interior demising walls and in fact vary from the area that would be determined by using the description and dePnition of the unit set forth in the declaration (which generally only includes the interior airspace between the perimeter walls and excludes interior structural components). Note that measurements of rooms set forth on this Boorplan are generally taken at the greatest points of each given room (as if the room were a perfect rectangle), without regards for any cutouts. Accordingly, the area of the actual room will typically be smaller than the product obtained by multiplying the stated length times width. All dimensions are approximate and may vary with actual construction, and all Boor plans and development plans are subject to change.

HAZELTON CAPITAL GROUP







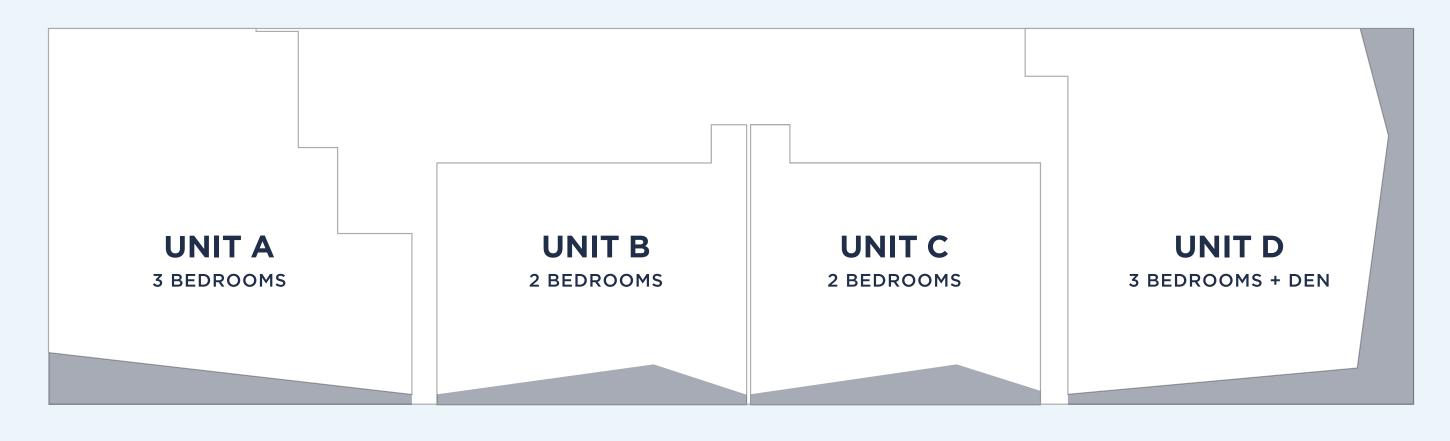




FLOORS 8-23



FLOORS 24-33

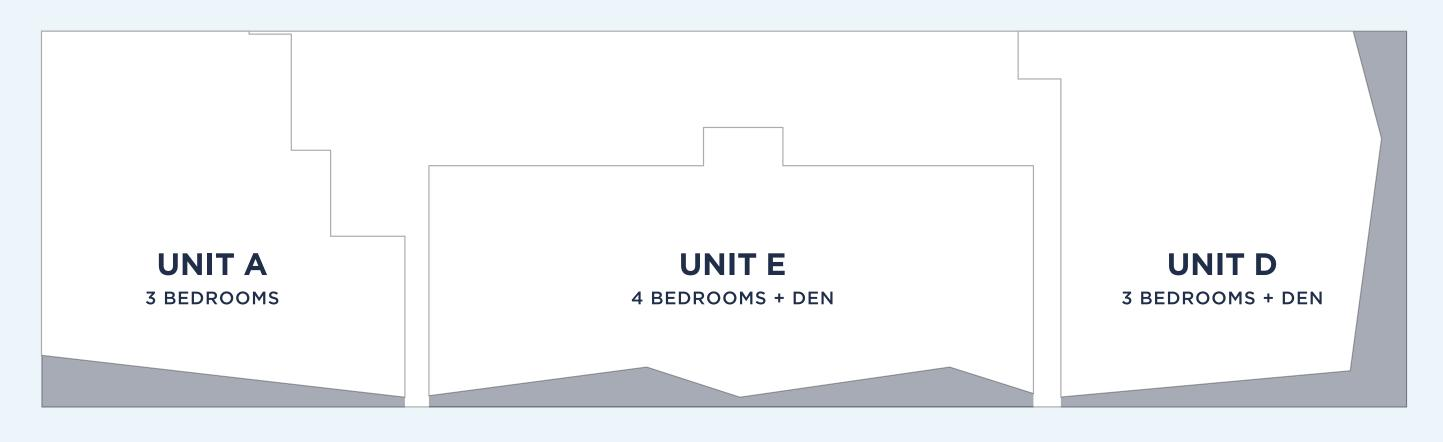
















FLOORS 34-39